THE WESTON

INTERIOR UNIT

2,112 SQ. FT.

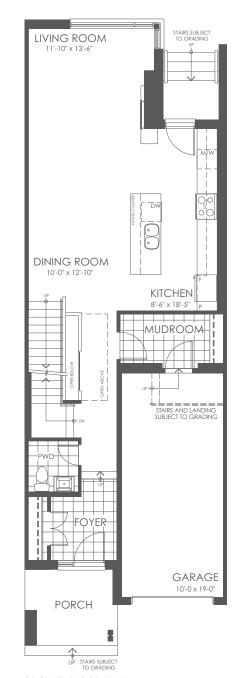
(INCLUDES 432 SQ. FT. OF FINISHED LOWER LEVEL)

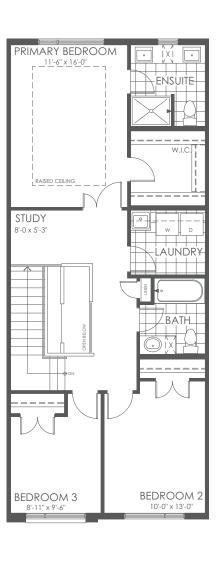


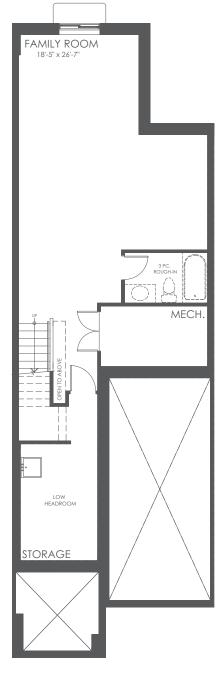
FRONT



REAR
OPTIONAL END UNIT CONDITION AVAILABLE.









Areas and dimensions are approximate. Elevations will vary based on unit location within a block, and overall block size. Layout may be reverse of the unit purchased. Prices, figures, illustrations, sizes, features and finishes are subject to change without notice. E. & O.E.

GROUND FLOOR PLAN

SECOND FLOOR PLAN

LOWER LEVEL PLAN